Proceedings of the 30th International Cosmic Ray Conference Rogelio Caballero, Juan Carlos D'Olivo, Gustavo Medina-Tanco, Lukas Nellen, Federico A. Sánchez, José F. Valdés-Galicia (eds.) Universidad Nacional Autónoma de México, Mexico City, Mexico, 2008

Vol. 4 (HE part 1), pages 183-186

30TH INTERNATIONAL COSMIC RAY CONFERENCE



# Some remarks about lateral distribution function of charged particles at energy above $10^{17} \, \mathrm{eV}$

J. COTZOMI<sup>2</sup>, YU.A. FOMIN<sup>1</sup>, N.N. KALMYKOV<sup>1</sup>, G.V. KULIKOV<sup>1</sup>, V.P. SULAKOV<sup>1</sup>

<sup>1</sup> D.V.Skobeltsyn Institute of Nuclear Physics of M.V.Lomonosov Moscow State University, Moscow 119991, Russia

<sup>2</sup> D.V.Skobeltsyn Institute of Nuclear Physics of M.V.Lomonosov Moscow State University, Moscow 119991, Russia and Universidad Autonoma de Puebla, Mexico kulikov@eas.sinp.msu.ruT

**Abstract:** The lateral distribution function (LDF) of charged particles is a basic characteristic of extensive air showers (EAS). It is necessary for determination of the classification parameters which are a measure of shower primary energy: total number of particles at observation level or  $\rho_{600}$  - the density of charged particles at 600 m from the shower core.

### Introduction

Here we present experimental data of the EAS MSU, Yakutsk and AGASA arrays on LDF of charged particles of superhigh energy EAS. Detailed investigation of EAS LDF is necessary because LDF is a basic shower characteristics for evaluation of primary particle energy of a given EAS.

The EAS MSU array is attributed to the type of "compact" arrays with effective registration area about 0.5 km². Classification parameter of the EAS MSU array, which used for evaluation of primary energy is a total number of charged particles at observation level. Charged particle detectors are placed at the central part of the array and at its periphery. The distances between detectors at the periphery are about 100 - 150 m. [1]. The distinguishing feature of the EAS MSU array is the using of Geiger-Muller counters, which have no transition effect.

Scintillator detectors with area of 2 x 2 m<sup>2</sup> are used at Yakutsk [2] and 2.2 m<sup>2</sup> at AGASA [3] arrays. Scintillator detectors have large transition effect. Thus it is necessary to correct their signals for evaluation of charged particle density [4,5].

The Yakutsk and AGASA arrays are attributed to the type of "extended" arrays where the distances between detectors are hundred of meters (500 and 1000 m at Yakutsk and 1000 m at AGASA. The classification parameter for these arrays is  $\rho_{600}$  - the density of charged particles at 600 m from the shower core. For determination of  $\rho_{600}$  the experimental densities are fitted by empirical LDF. Then the densities for showers with zenith angle  $\theta$  are transformed using absorption curve for  $\rho_{600}$  to the equivalent values for vertical showers  $\rho_{600}$  (0), which are converted to the shower primary energy.

As empirical LDF was used the LDF proposed by Linsley [6]. This function was modified by introduction of additional factor, which provided more steep behavior of experimental LDF at distances greater that 1 km from shower core.

In this paper we consider LDF only for showers with primary energies less than (2-3)·10<sup>18</sup> eV so far as for greater energies according to [2] the form of LDF changes strongly.

## **Experimental data**

Figure 1 shows the experimental LDF obtained with the EAS MSU array. The showers were selected for zenith angles less  $30^{0}$  and for interval of the total number of charged particles  $\lg N = 8.0 - 8.2$  ( $\overline{N} = 1.2 \cdot 10^{8}$ ,  $E_0 \square 5 \cdot 10^{17}$ ). The empirical LDF [7] giving the best fit of our experimental data for the less shower size was used for shower selection on number of particles.

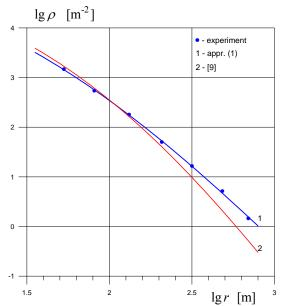


Figure 1:

We compared our experimental data with LDF (1) suggested by Linsley [6]:

$$\rho(r) = (N/R_m^2) \cdot C(\alpha, \eta) \cdot (r/R_m)^{-\alpha} \cdot (1 + r/R_m)^{-(\eta - \alpha)},$$

$$C = \Gamma(\eta - \alpha) \left[ 2\pi \cdot \Gamma(2 - \alpha) \cdot \Gamma(\eta - 2) \right]^{-1} \tag{1}$$

At comparison the value of the Moliere radius  $R_m$  was taken equal to 80 m. Figure 1 shows that our experimental data are good fitted by Linsley LDF with values of parameters  $\alpha=1.3$  and  $\eta=3.27$ . (Note that value of  $\alpha$  is near to the value of  $\alpha$  used at Yakutsk and AGASA).

Figure 2 shows experimental LDF of charged particles obtained with Yakutsk array for  $E_0 = 2 \cdot 10^{18}$  [2]. These data are described by empirical LDF:

$$\rho(r) = C \cdot (r/R_m)^{-\alpha} \cdot (1 + r/R_m)^{-(\eta - \alpha)} \cdot (1 + r/2000m)^{-g}$$
(2)

where  $\alpha=1.3,\;g=1.0.$  and  $\eta$  depends on primary energy and zenith angle [8] (for near vertical showers  $\eta=3.18\,$  for primary energy  $3.10^{17}\,$  eV and  $\eta=3.50$  for  $2.10^{18}\,$  eV). Average value of Moliere radius was taken equal to 70 m for Yakutsk conditions. Figure 2 shows good agreement between experimental data and approximation.

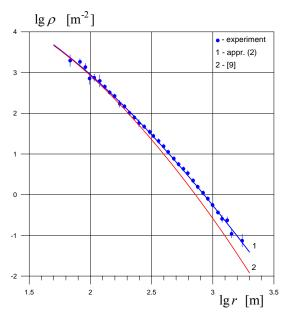


Figure 2:

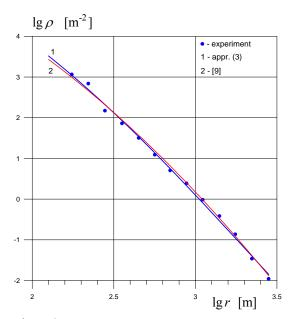


Figure 3:

Figure 3 presents the AGASA experimental data for . Empirical LDF (3) was used for their approximation [3]:

$$\rho(r) = C \cdot (r/R_m)^{-\alpha} \cdot (1 + r/R_m)^{-(\eta - \alpha)} \cdot (1 + (r/1000m)^2)^{-\delta}$$
(3)

where  $\alpha=1.2$ ,  $\delta=0.6$ ,  $R_m=91.6$  m, parameter  $\eta$  does not depend on primary energy within experimental errors and strongly depends on zenith angle.

Further we compared experimental LDFs with theoretical predictions [9] for LDF of electrons in EAS based on scaling formalism.

$$\rho_{e}(r) = N_{e} \cdot (0.28/R_{ms}^{2}) \cdot (r/R_{ms})^{-1.2} \cdot (1 + r/R_{ms})^{-3.33} \cdot \left[1 + (r/10 \cdot R_{ms})^{2}\right]^{-0.6}$$
(4)

This function was calculated with taking into account the nuclear-cascade process of shower development in the framework of the QGSJET model [10]. The expression (4) is characterized by only parameter  $R_{\rm ms}$  - root mean square radius. Calculations [11] showed that  $R_{\rm ms}$  depends on the depth of the maximum of the average cascade curve and thus on the primary energy.

To compare the calculations with experimental data the contribution of muons is necessary to take into account [9].

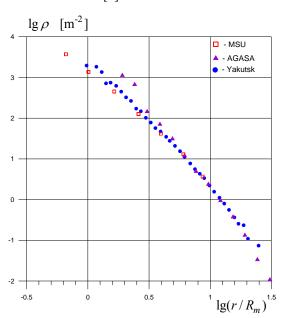


Figure 4:

The comparison shows that the best accordance is achieved for the AGASA data (Figure 3) and the least accordance is observed for the MSU data. It is interesting to compare the data obtained in different experiments. At comparison it is necessary to take into account the difference of

Moliere radii in each individual experiment as far as their conditions are different. Results of comparison are shown on Figure 4.

There is a divergence at  $(r/R_m) \le 0.5$ . Probably it is related to the overestimate of charged particle density in scintillators because of the transition effect that does the LDFs of more steep.

## Acknowledgement

The authors are grateful to our Yakutsk colleagues for presentation of their experimental data on LDF in table form.

This work of Yu.A.F., N.N.K., G.V.K. and V.P.S has been supported by the Russian Foundation for Basic Research grant 05-02-16401.

#### References

[1] S.N. Vernov et al.//Proc.16th ICRC, Kyoto, 1979, V.8, P.129.

[2] A.V. Glushkov et.al//Yad.Fiz.2000,V.63, P.1557

[3] S. Yashida et.al //J.Phys.G.1994,V.20,P.651.

[4] Ye.Yu Fedunin.//Thesis PhD, M.2004

[5] R.I. Raikin //Thesis PhD, Barnaul, 2000

[6] J. Linsley et.al//J.Phys.Soc.Japan. Suppl.A-III. 1962, V.17, P.91.

[7] Yu.A. Fomin et al.//Proc. 28th ICRC, Tsukuba, 2003, V.1, P.119.

[8] A.V. Glushkov et.al //Izv.Akad.Nauk, ser.fiz.1997, V.61, P.516

[9] R.I. Raikin et al.//Proc 27th ICRC, Hamburg, 2001, V.1, P.290.

[10] N.N. Kalmykov, S.S. Ostapchenko// Izv.Akad.Nauk, ser.fiz., 1994, V.58, P.21

[11] R.I. Raikin et.al. //Proc 27th ICRC, Hamburg, 2001, V.1, P.294.