Ultra High Energy Cosmic Rays In the Pierre Auger Observatory Era



Xavier Bertou

CNEA/CONICET
Centro Atómico Bariloche

2019 meeting of the Cosmic Ray Division of the Mexican Physical Society
Puebla. Nov 28, 2019

Cosmic Rays Before the Pierre Auger Observatory Era




What are Cosmic Rays?



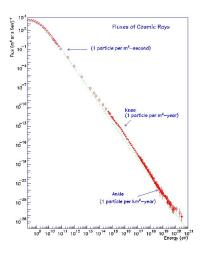
- Energetic radiation from space
- Discovered in 1912 by Victor Hess
- Named Cosmic Rays by Millikan

Reading for your (my) kids:



http://www.telescopearray.org/media/ cosmicrays_e.pdf

Cosmic Rays Spectrum



- Power law with index 2.7
- 12 orders of magnitude in energy
- 32 orders of magnitude in flux
- only few features
 - Knee: 1 event/m²/sr/year
 - Ankle: 1 event/km²/sr/year

UHECR

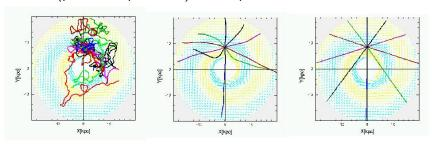
- At 10²⁰ eV: 1 event/km²/sr/century
- First event: Volcano Ranch, 1962

UHECR Astronomy

Magnetic fields

At low energies, CR are deflected by galactic and extra-galactic magnetic fields.

UHECR (protons in particular) should point to the source



 $10^{18}\,\mathrm{eV}$

10¹⁹ eV

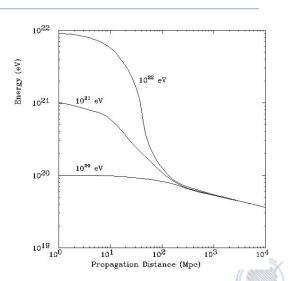
 $10^{20} \, eV$



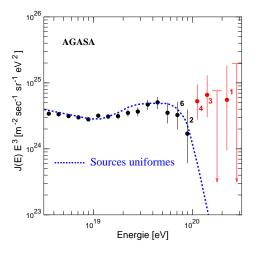
GZK cut-off

At UHE, protons interact with CMB photons by photo production, and nuclei with CMB and IR photons through photo dissociation

UHECR should lose energy quickly on short distances (< 100 Mpc)



AGASA Spectrum (2002)

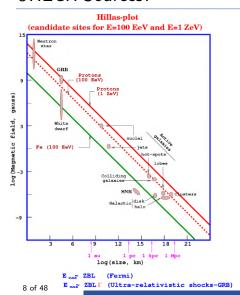


AGASA

- 111 scintillator detectors, over 100 km² for 11 years
- Exciting feature: softer slope at UHE
- Even better: post-GZK events



UHECR Sources?



Bottom-Up

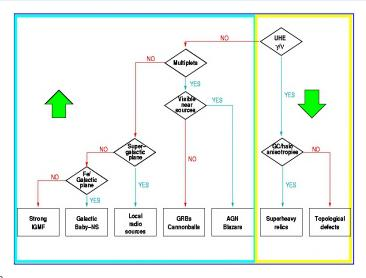
• $E_{\rm max} \simeq Z \ B \ L$

Top-Down

- Super massive particle
- Topological Defect



The Model Killer

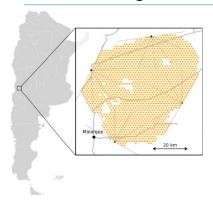




the Pierre Auger Observatory



The Pierre Auger Observatory



In Malargüe (Argentina)

- 69.3° W. 35.3° S
- 1400 m a.s.l. (870 g cm⁻²)

Design

- UHECR study ($E \ge 10^{18} \, \mathrm{eV}$)
- Construction over in 2008

UHECR hybrid detection

- Ground detectors (SD): 1600 Water Cherenkov Detectors covering 3000 km² on a 1500 m triangular grid
- Fluorescence detectors (FD): 24 fluorescence telescopes in 4 sites observing over the SD area



Ground detectors: WCD

- 10 m² area rotationally molded polyethylene tanks
- 12 m³ ultra pure water in a diffusive bag
- Cherenkov light collected by three
 9" PMTs
- 40 MHz FADC digitization
- Radio wireless communication
- GPS based timing
- Battery and solar panel powered



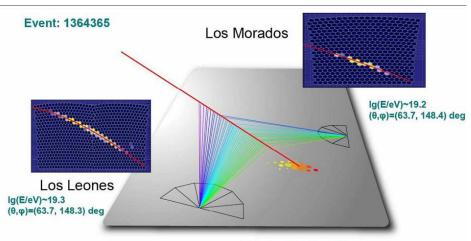


Fluorescence telescopes



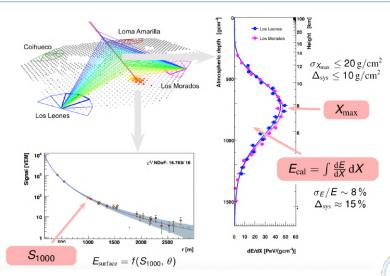
- 4 FD buildings6 cameras per buildingUV filters440 PMT per camera
- $180^{\circ} \times 30^{\circ}$ field of view
- 10% duty cycle
- Observes longitudinal development
- Calorimetric energy measurement
- Composition measurement (X_{max})

Hybrid events



SD array: Ig(E/eV)~19.1 (θ,φ)=(63.3, 148.9) deg

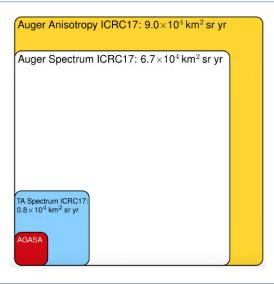
Hybrid reconstruction



The new Era for UHECR



UHE Exposure



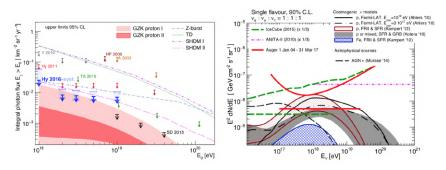


The new Era for UHECR

Spectrum Composition Looking for the sources High Energy Physics



No photons, no neutrinos



- Top Down model interpretation of UHECR rejected
- Search for Cosmogenic Photons and Neutrinos started
- Search for multimessenger (Ex: Binary Neutron Star Merger)

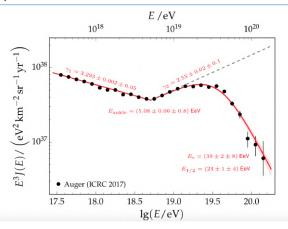


The new Era for UHECR

Spectrum
Composition
Looking for the sources
High Energy Physics



Energy Spectrum



- Strong suppression at 40 EeV (GZK? Source limit?)
- below 1 event per km.sr per milenium at 100 EeV



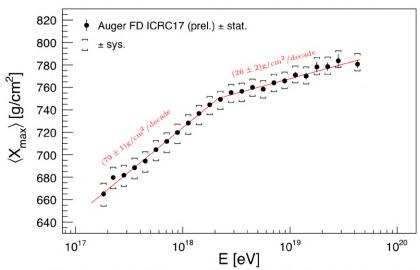
The new Era for UHECR

Bottom Up vs Top Down
Spectrum
Composition

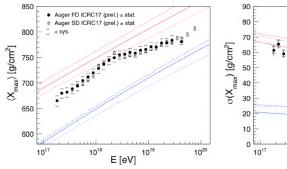
Looking for the sources High Energy Physics

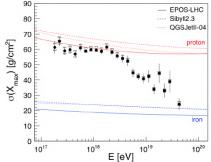


Average X_{max} measured by FD



Composition measurements

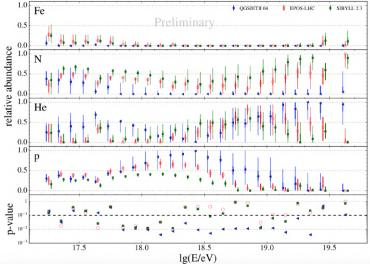




- Lines from post-LHC models
- Composition trend changes around ankle
- UHECR heavy



4 components distribution fits



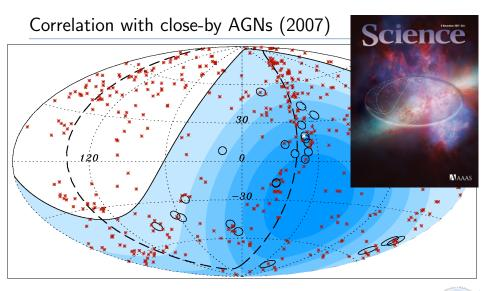


The new Era for UHECR

Spectrum
Composition
Looking for the sources

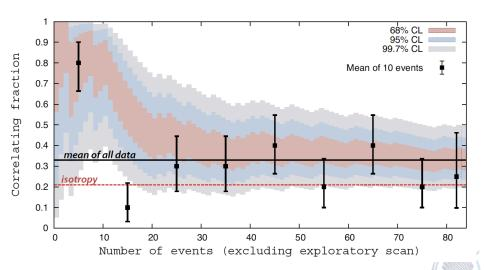
High Energy Physics



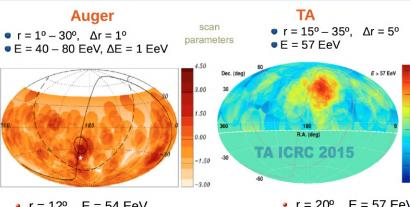




Evolution of correlation with close-by AGNs



Small scale searches (Auger+TA)



- r = 12°, E = 54 EeV
- $n_{obs}/n_{exp} = 14/3.23$
- pre-trial \rightarrow 4.3 σ
- post-trial P = 69%

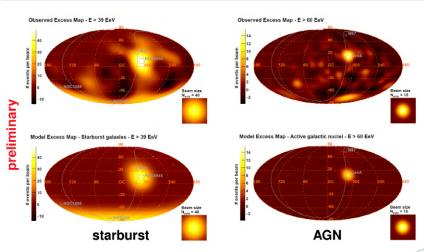
scan minima

- r = 20°, E = 57 EeV
- $n_{obs}/n_{exp} = 24/6.88$
- pre-trial \rightarrow 5.1 σ
- post-trial \rightarrow 3.4 σ

TA. ICRC 2015



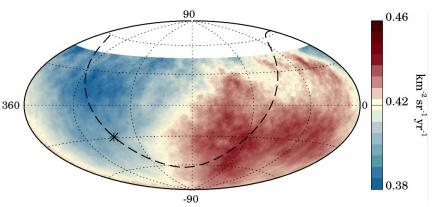
Source catalogues comparison



Post-trial significance 3.9 σ and 2.7 σ respectively



Large scale anisotropies



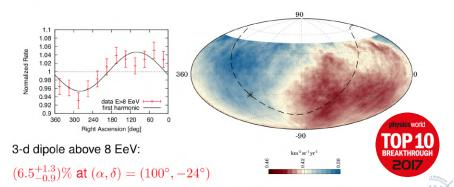
 $E>8\, EeV$, smoothing angle 45^o



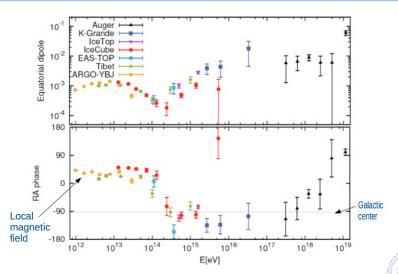
Harmonic analysis in right ascension α

$E\left[EeV\right]$		•	phase [deg.]	$P(\geq r)$
4-8	81701	$0.005^{+0.006}_{-0.002}$	80 ± 60	0.60
> 8	32187	$0.047^{+0.008}_{-0.007}$	100 ± 10	2.6×10^{-8}

significant modulation at 5.2σ (5.6 σ before penalization for energy bins explored)



Large scale anisotropies

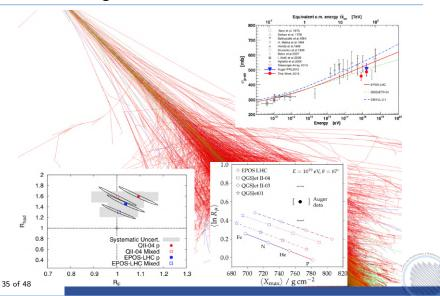


The new Era for UHECR

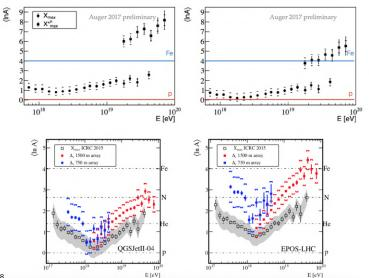
Spectrum
Composition
Looking for the sources
High Energy Physics



HEP with Auger



Still lacking coherent view





What we learned

- UHECR are accelerated in astrophysical sources
- Bottom-Up, no new physics
- Ankle likely transition from galactic to extragalactic sources?
- UHECR are extragalactic
- Strong suppression at UHE
- Muon deficit in models

we call that the disappointing model



What we learned

- UHECR are accelerated in astrophysical sources
- Bottom-Up, no new physics
- Ankle likely transition from galactic to extragalactic sources?
- UHECR are extragalactic
- Strong suppression at UHE
- Muon deficit in models

we call that the disappointing model we should call that the standard model



The next Era for UHECR

Auger Prime



What next?

- Origin of the flux suppression?
- Proton fraction at UHE?
- Rigidity-dependence of anisotropies?
- Hadronic physics above $\sqrt{s} = 140$ TeV?

need large-exposure detector with composition sensitivity!

arXiv:1604.03637v1 [astro-ph.IM] 13 Apr 2016

The Pierre Auger Observatory Upgrade "AugerPrime"

Preliminary Design Report



The Pierre Auger Collaboration April, 2015



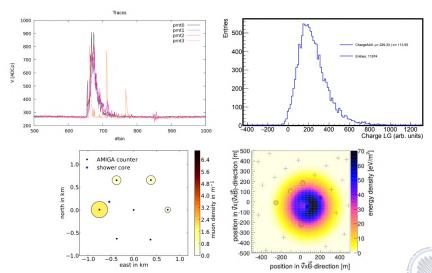
New detectors to get composition event by event

- 3.8 m² scintillators (SSD) on each 1500-m array station
- · upgrade of station electronics
- · additional small PMT to increase dynamic range
- buried muon counters in 750-m array (AMIGA)
- · increased FD uptime





Upgrade data are already available





Other results from the Pierre Auger Observatory

- No excess from Galactic Center
- Point sources with neutral primary (neutrons, photons)
- Multi-messenger source search
- Radio detection of EAS (geosynchrotron MHz, molecular bremsstrahlung - GHz?)
- Atmospheric studies
- Solar physics
- TLE/Elves/Lightning physics
- Very active "side physics" tasks



UHECR - Pierre Auger Observatory:

Take home message

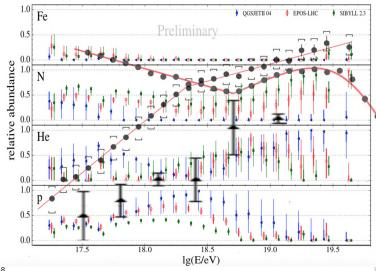


Take Home Message

- 15 years of the Pierre Auger Observatory data changed greatly the community view of HECR
- Bottom Up CR acceleration
 - No new physics
 - Astrophysical sources
- Galactic Extragalactic transition below Ankle?
- Flux suppression at highest energies
 - GZK effect?
 - Source acceleration limit?
- Muon deficit in models at highest energies
- Auger Upgrade designed to address these remaining questions
- → Towards a standard model of UHECR

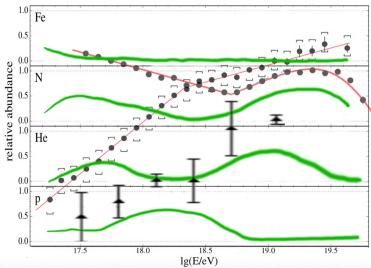


UHECR Standard Model?





UHECR Standard Model?



Thanks for the invitation

